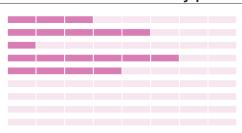


IMF 35 HC



Self-contained ice maker - Paddle system Daily production up to 47 kg

Hotel Restaurant Fast food Bar Disco Fish market Supermarket Medical & SPA Industry



► Position n°



► Features & Plus

- Hollow cube
- AISI 304 SS Scotch Brite finish
- Tropical class +43°C
- Adjustable Stainless Steel feet
- Removable and cleanable air filter
- Air or water cooling system
- Easy cleanable internal rounded surfaces
- HCFC-Free insulated storage
- FDA approved -ABS water basin
- Basin tipping safety system
- RoHS Free
- Disappearing insulated door
- Electromechanical operation
- ON-OFF rocker switch
- Automatic water charge
- Standard and special voltages
- HFC Free



R290





AISI 304 SS Scotch Brite finish



Removable and cleanable air filter

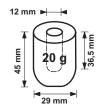


FDA approved - ABS water basin



Disappearing insulated door

► Available ice cube size



▶ Prod. 24h

	Air temp.		Water temp.		kg	lbs
.=	10° C	50° F	7° C	45° F	47	104
4	21° C	70° F	15° C	60° F	38	84

2 Years Warranty subject to limitations

► Certifications available for this model















www.bremaice.it info@bremaicegroup.it

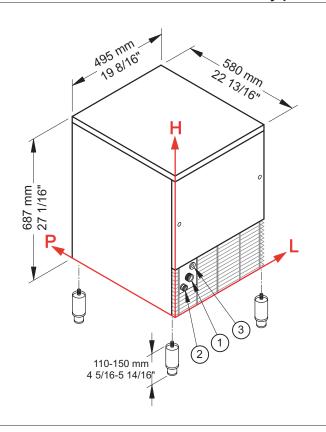




IMF 35 HC



Self-contained ice maker - Paddle system Daily production up to 47 kg



► Working conditions

• Location: Indoor

	Min	Max
Ambient temperature	+10° C / +50° F	+43° C / 110° F
Water temperature	+3° C / +37° F	+32° C / +90° F
Voltage	-10%	+10%
Water inlet pressure	1bar (14 psi)	6bar (84 psi)

▶ Performances

	. <u>∓</u>		Water temperature					
		•	7° C	45° F	15° C	60° F	21° C	70° F
Air temperature	Ф	10° C	47 kg					
	atur	50° F		104 lbs				
	ere	21° C			38 kg			
	amk	70° F				84 lbs		
	ir te	32° C					33 kg	
	٩	90° F						73 lbs

▶ Connections

All measures are referred to the rear bottom-left corner (L-H-Ø)

① Water in.: 111 mm / 4 6/16" - 196 mm / 7 11/16" - 3/4"

② Water out.: 49 mm / 1 15/16" - 151 mm / 5 15/16" - 24 mm / 15/16"

(3) Electrical connections: 156 mm / 6 2/16" - 232 mm / 9 2/16"

► Technical information

Production in 24h	38 kg / 84 lbs
Store capacity, up to	15 kg / 33 lbs
Cooling system	A - W
Kind of cube	A-20g
Refrigerant	R290
Standard voltage	220-240 V ~ 50 Hz
Average power consumption	275 W
Fuse	10 A
Electrical consumption	17 kWh/100kg
· · · · · · · · · · · · · · · · · · ·	

Water consumption	A: 3 l/kg - 36 gal/100 lbs			
	W: 14 l/kg - 168 gal/100 lbs			
Sizes (L-P-H mm)	495 - 580 - 687			
(L-P-H in)	19 8/16 - 22 13/16 - 27 1/16			
Sizes with pack (L-P-H mm)	550 - 630 - 880			
(L-P-H in)	21 10/16 - 24 13/16 - 34 10/16			
Net weight	47 kg / 104 lbs			
Gross weight	55 kg / 121 lbs			
Finish Als	SI 304 stainless steel, scotch brite			

All the technical information must be considered at the following conditions:

Sizes without feet

Standard Cube (20 g)

Ambient temperature +21° C

Water temperature +15° C

Electrical consumption at +32° C (standard voltage)

Average power consumption at +43° C (standard voltage)

Models and specifications are subject to change without notice

Rev. 00 - Issued March 2021



